1st Grade- Week 2

Dear Parent/Guardian,

During Week 2, your child will review a variety of skills, including the long o sound, high frequency words, captions, and grammar skills. Also included in this packet, is a decodable passage for your child to read throughout the week. Through repeated reading, your child will build fluency and accuracy of the text.

We also suggest that students have an experience with reading each day. Reading at home will make a HUGE difference in your child's school success! Make reading part of your everyday routine. Choose books that match your child's interests. Reading for 20 minutes a day will continue to grow your young reader's vocabulary and comprehension.

Links for additional resources to support students at home are listed below for letters and numbers review, sight word practice, colors, shapes, and more:

https://classroommagazines.scholastic.com/support/learnathome.html

https://www.education.com

https://www.abcya.com

http://www.sheppardsoftware.com

https://www.funbrain.com/

https://www.starfall.com/

Week 2 At A Glance		
Day 1	Read for 20 minutes	
	Phonics page 131	
	Read aloud "Jude's Pile of Cubes" on page 37	
Day 2	Read for 20 minutes	
	High Frequency Words page 132	
	Read aloud "Jude's Pile of Cubes" on page 37	
Day 3	Read for 20 minutes	
	Text Features page 139	
	Read aloud "Jude's Pile of Cubes" on page 37	
Day 4	Read for 20 minutes	
	Grammar page 70	
	Read aloud "Jude's Pile of Cubes" on page 37	
Day 5	Read for 20 minutes	
	Read aloud "Jude's Pile of Cubes" on page 37 and	
	complete activity	

The letters **o_e** stand for the long **o** sound. The long o sound is the middle sound in rope.



The letters **u_e** stand for the long **u** sound.

The long **u** sound is the first sound in **use**.

The letters **e_e** stand for the long **e** sound.

The long **e** sound is the middle sound in **Pete**.

A. Look at each picture. Circle the word that names the picture. Write the word.



not	 t e
(note)	not



cub cube



glob globe



mull mule

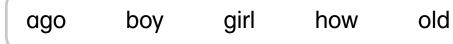
B. Look at each picture. Write o, u, or e to complete the word that names it.





Name_

Write the word from the box that completes each sentence. Circle the picture that goes with the sentence.













2. This plate is very _____



3. This _____ has a cap.





4. Some _____ live here.





5. This _____ is in school.





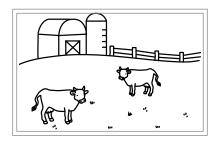
6. This is ______ to fish.






Captions tell readers more about photos or pictures.


Look at each picture. Circle the caption that goes with the picture.



This is life on a farm.
This is life in a city.



3. People rode in these long ago.People ride in these today.



2. Horses carry goods today. Trucks carry goods today.



4. People get water from a sink today.People got water from a well long ago.

A. Write is or are to complete each sentence.

I. The dogs _____ a mess.

2. Nick _____ by the tub.

3. This dog ______ too wet!

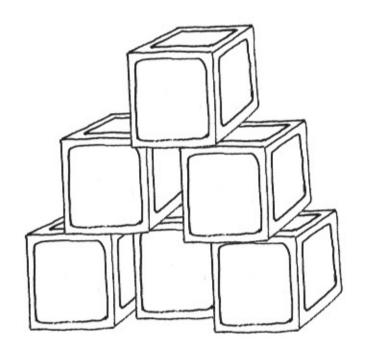
4. They _____ not happy.

5. Now Nick and Mom _____ wet.



B. Write a sentence about a pet. Use \underline{is} or \underline{are} in the sentence.

6. ______



Jude's Pile of Cubes

Jude makes a pile of cubes.

He sets cubes in a tube.

Jude uses cubes to make a long flute.

He plays a tune on the flute.

Jude will have lots of fun!

Underline the words that have a long *u* sound.